


RX



EXTERIOR & INTERIOR COLOURS

The noble elegance of intriguing exterior colours and distinctive trim combinations exude a seductive and glamorous depth befitting 'The Progressive Luxury SUV'.



White Nova | 083 | F Sport only



Platinum Silver | 1J4



Onyx | 212



Burgundy | 3R1



Deep Metallic Bronze | 4X2 | Not available F Sport



Sonic Quartz | 085 | Not available F Sport



Titanium | 1J7



Graphite Black | 223




Metallic Silk | 4U7 | Not available F Sport





Deep Blue | 8X5

BASE MODEL LEATHER Black lvory



TRIM







LIMITED LEATHER



Black + All Trims



Rich Cream + Laser Cut Wood, Shimamoku, Walnut, n/a Bamboo



Ivory + All Trims



Topaz Brown + All Trims



Noble Brown + Laser Cut Wood, Shimamoku, Walnut, n/a Bamboo

TRIM



Laser Cut Wood



Shimamoku



Bamboo (Matte finish)



Walnut


INTERIOR EXAMPLES



Black with Walnut (Limited grade)



Noble Brown with Shimamoku (Limited grade)



F Sport Dark Rose with Aluminium

SPECIFICATIONS RX

DIMENSIONS & WEIGH

2.1. 12.10.01.10 tt 112.01.1.	
Overall length:	4890mm
Overall width:	1895mm
Overall height:	1690 mm RX 350; 1685 mm RX 450h
Wheelbase:	2790mm
Track:	1640mm Front; 1630mm Rear
Ground clearance:	200 mm RX 350; 195 mm RX 450h
Kerb weight:	1980-2085kg RX 350
	2105-2210kg RX 450h
Gross vehicle weight:	2575 kg RX 350
	2715kg RX 450h
Towing capacity:	2000kg braked; 750kg unbraked
Luggage capacity:	519L - 2 nd row up; 1592L - 2 nd row down RX 350
	514L - 2nd row up; 1587L - 2nd row down RX 450h
CHASSIS	
Suspension:	MacPherson strut type (front); Double wishbone type
	(rear), front and rear stabiliser bars; Adaptive Variable
	Suspension (RX 350 & RX 450h F Sport);
	Active Stabiliser (RX 450h F Sport)
Steering system:	Electric Power Steering (EPS)
Brakes:	Front: Ventilated discs
	Rear: Ventilated discs
Minimum turning radius (Tyres):	5.8m
Fuel tank capacity:	72 litres RX 350; 65 litres RX 450h
Tyres:	235/55R20

ENGINE RX 350

Туре:	3.5-litre V6 Quad Cam 24-valve (2GR-FKS, unleaded)
Piston displacement:	3456cc
Max. output:	221kW @ 6300rpm
Max. torque:	370Nm @ 4600-4700rpm
Fuel system:	D-4S (Direct injection 4 stroke petrol engine Superior version)
Fuel consumption:	9.6L/100km (combined); 223g/km (combined); EURO 6
ENGINE RX 450h	
Туре:	3.5-litre V6 Quad Cam 24-valve (2GR-FXS, unleaded)
Piston displacement:	3456cc
Max. output:	193kW @ 6000rpm
Fuel system:	D-4S (Direct injection 4 stroke petrol engine Superior version)
Fuel consumption:	5.7L/100km (combined); 131g/km (combined); EURO 6
MOTORS RX 450h	
Front motor: Type:	Permanent magnet motor (6JM)
	Max. output: 123kW Max. torque: 335Nm
Rear motor: Type:	Permanent magnet motor (2FM)
	Max. output: 50kW Max. torque: 139Nm
Total system output:	230kW
Battery Type:	Sealed Ni-MH (Nickel-Metal Hydride)







1630mm